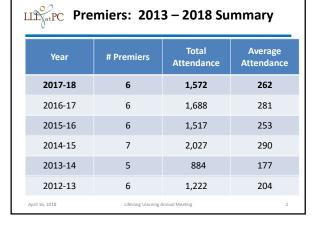


Subject / Speaker	Attendees
American the Beautiful / Melinda Ponder	85
Human Trafficking / Martina Vandenberg	224
Arizona Goes to the Movies / Jim Turner	177
Solving Crimes with Secret Witnesses / Don Richter	206
Arizona's Agriculture Industry & GMOs / Katie Aikin	s 164
Anti-Aging Interventions / Gary Marchant	208
Conversations About Death / Dave Kampfschulte	167
TOTAL: 16 Lectures	3,063



MMLs: 2013 – 2018 Summary					
Years	# MMLs	Total Attendees	Average Attendance		
2017-18	16	3,063	191		
2016-17	15	2,870	191		
2015-16	15	2,413	161		
2014-15	16	3,288	206		
2013-14	16	2,473	155		
2012-13	17	2,375	140		
April 16, 2018	LifeLong Learning A	Annual Meeting	5		


Monday Morning Lecture	es (page 1)
Subject / Speaker	<u>Attendees</u>
• FBI / Agents Jerry Barker & Candace Rose	84
Surviving an IED Explosion / Matt Slaydon	117
 Incredible Journey to Saturn / Ted Blank 	175
 What's Your Dog Really Telling You? / Clive Wynne 	208
African Adventures / Fred Krakowiak	175
• Prevent & Even Help Reverse a Stroke / Dr. James Grott	ta 283
Stalin & Organized Terror / Robert Niebuhr	264
• Military Aide to President Reagan / Steve Chealander	265
• Immigration and American Identity / Mark Randol	261
[Continued on Next Page] April 16, 2018 LifeLong Learning Annual Meeting	

LLYatPC	2018 Trips (page	e 1)
Destinations		<u>Participants</u>
· Prescott: Bronzesmith	/ Hassayampa / Sharlot Hall	40
Luke Air Force Base (to	tal, 2 trips)	60
 Christmas Celebration 	at Dream City Church	51
• Goodyear Airport / U.	of Phoenix Stadium	56
 Medical Marijuana Dis 	pensary / Yard House (total, 2 tri	ips) 60
Ballet: Cinderella / Sor	nata's	21
OdySea Aquarium / Bu	tterfly Wonderland	32
 Phoenix Symphony / S 	easons 52	28
Pima Air Museum & Da	avis-Monthan AFB Boneyard	42
 Opera: Barber of Sevil 	le / Alexi's Grill	22
 Casa Grande Ruins / M 	onastery / Museum	52
• St. Vincent De Paul / C	nina Grill	25
Discover Tucson		51
• TOTAL: 15 Tr	ips	540
April 16, 2018	LifeLong Learning Annual Meeting	

LLEY at PC T	LIE Trips: 2013 – 2018 Summary						
Year	# Trips	Total Participants	Average Participants				
2018	15	540	36.0				
2017	15	563	37.5				
2016	13	490	37.7				
2015	10	375	37.5				
2014	5	151	30.2				
2013	6	232	38.7				
April 16, 2018	LifeLong Learning A	Annual Meeting	7				

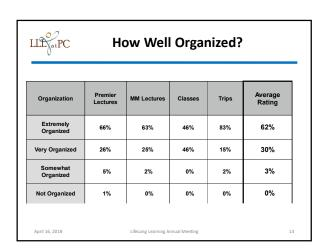
Special Programs						
<u>Program</u>	Sessions	<u>Registrants</u>				
TED Talks	4	109				
PC Reads	11	206				
Sunday Series	2	189				
Cinema Society *	6	277 (# of Members)				
	* Activities C	enter program supported by LLL				
April 16, 2018	LifeLong Learning A	nnual Meeting 10				

LLEYatPC	2018 C	LASSES	(page 1)
Class	Number	Sessions	Total Attendance
Artisan Bread	2	2	30
Ballet: Cinderella	1	1	16
 Birds of PebbleCreek 	1	1	27
Canada	1	1	25
 Driving High-Perf Cars 	1	1	13
• Drones	2	2	50
Humor	1	2	20
 Interior Design 	1	1	27
Opera: Barber of Seville	1	1	16
• Pasta	2	2	31
Energy Transformation	1	2	24
• Roses	1	1	21
Great Decisions	4	32	80
• TOTALS:	19	49	380
April 16, 2018	LifeLong Learning	Annual Meeting	8



Classes: 2013 – 2018 Summary					
Year	# Classes	Total Attendees	Average Attendance		
2018	19	380	20.0		
2017	24	593	24.7		
2016	24	484	20.2		
2015	18	391	21.7		
2014	18	331	18.4		
2013	19	484	25.5		
April 16, 2018	LifeLong Learning	Annual Meeting	9		

Level of Interest?							
Interest Level Premier Lectures MM Lectures Classes Trips Average Rating							
Extremely Interesting	69%	63%	75%	75%	70%		
Very Interesting	27%	24%	22%	22%	25%		
Somewhat Interesting	4%	42%	3%	3%	13%		
Not Interesting	0%	4%	0%	0%	1%		



Did Event Meet Expectations?						
Expectations	Premier Lectures	MM Lectures	Classes	Trips	Average Rating	
Exceeded Expectations	64%	55%	15%	62%	47%	
Met Expectations	30%	30%	69%	36%	42%	
Somewhat Met Expectations	6%	6%	15%	17%	12%	
Did Not Meet Expectations	1%	1%	0%	0%	1%	

Like More Events?					
Facilitator	Premier Lectures	MM Lectures	Classes	Trips	Average Rating
Yes, Same Facilitator	73%	65%			72%
Yes, Different Facilitator	15%	9%			11%
Possibly	12%	13%			12%
No	2%	3%			1%